True North Goal: Employee Health and Safety Annual Update

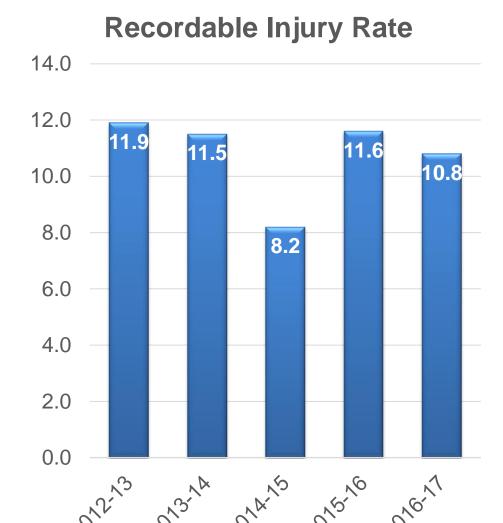
Department of Workplace Safety and Emergency Management May 8, 2018



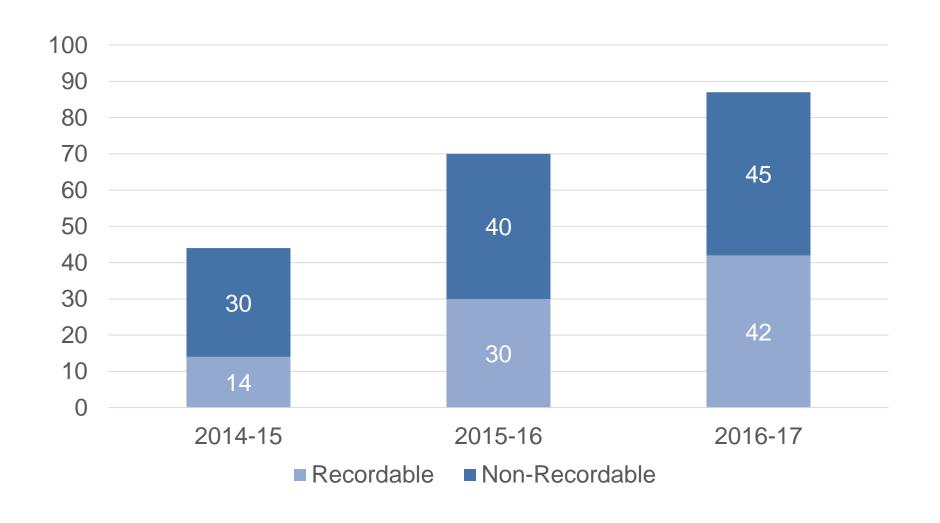


True North Update

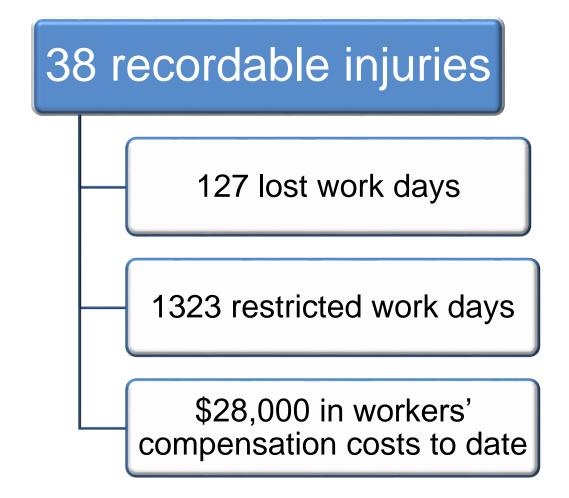
- True north goal is zero recordable injuries
- Annual target is 5% decrease from prior year
 - Met target of 11.0 in 2016-17
 - Target for 2017-18 is 10.2
 - Rate for first 3
 quarters of 2017-18 is
 9.8
- Long term target is to be below the national average rate for skilled nursing facilities, which was 6.9 in 2015.



Three Years of Resident Handling Injuries



Resident Handling Injuries Q1-Q3 2017-18




Kaizen Workshop - Resident Handling Injury Prevention

Improvement Request:

A decreasing trend in both the number and severity of staff incidents associated with resident handling tasks.



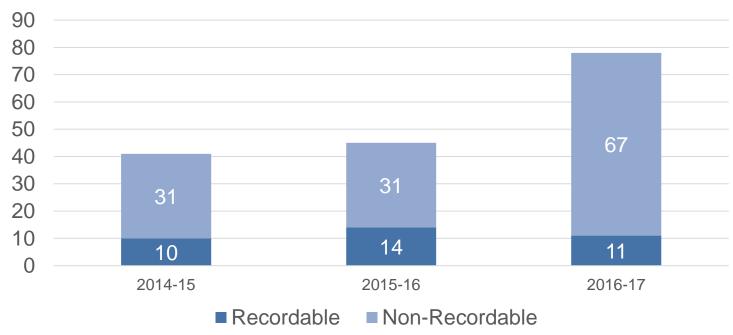


Countermeasures

Root Cause	Countermeasure	Expected Outcome
Staff not available to help with 2-person assist.	Create standard work for a Buddy System	Functional buddy system ensuring that repositioning and transferring are never done alone when 2-person assist is needed.
Equipment not always working properly when needed for resident handling task.	Create a system for neighborhood to track work orders.	Equipment will be repaired or replaced in a timely fashion so that functioning equipment is always available for resident handling tasks.
Staff are using unsafe techniques and awkward body postures while transferring and repositioning residents.	Have regularly scheduled staff training on ergonomic methods to transfer or reposition residents and create competency checklist for pivot transfers	Staff will consider body mechanics prior to each repositioning or transfer task.
Difficult to transfer and reposition heavy residents even when proper body mechanics used.	Pilot use of tubular slide sheets for bed repositioning and bed to gurney transfers of residents requiring 2-person assist.	Decrease in amount of force exerted by staff during these tasks resulting in decreased likelihood of injury.

Workplace Violence Prevention Update





In the first three quarters of 2017-18, there have been 42 incidents reported with 9 resulting in a recordable injury

Cal OSHA Workplace Violence Standard

Incident Log starting April 2017

- 53 in last 9 months of 2017
- 18 in first 4 months of 2018

Cal OSHA Reports starting July 2017

 40 incidents involving physical attacks in the first 9 months of required reporting

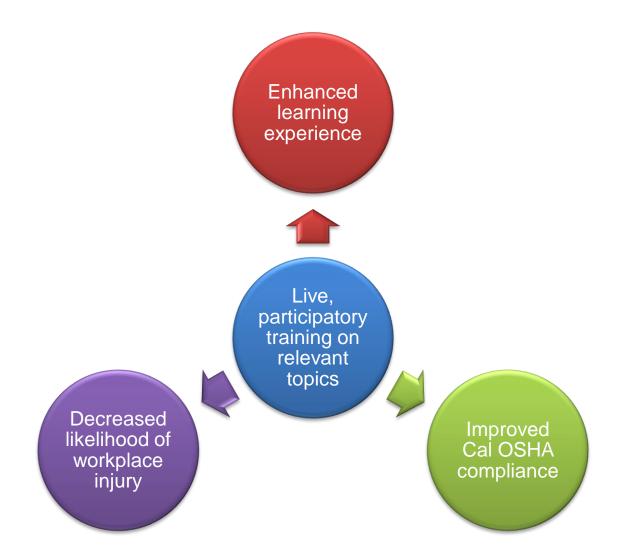
Employee Workplace Violence Survey has been repeated. Results still to be analyzed will be used to improve our Workplace Violence Prevention Program.

Employee Training starting October 2018

- CPI Non-Violent Crisis Intervention for direct caregivers (consistent DPHwide)
- Modified for all other employees appropriate for exposure

Health and Safety Training Program

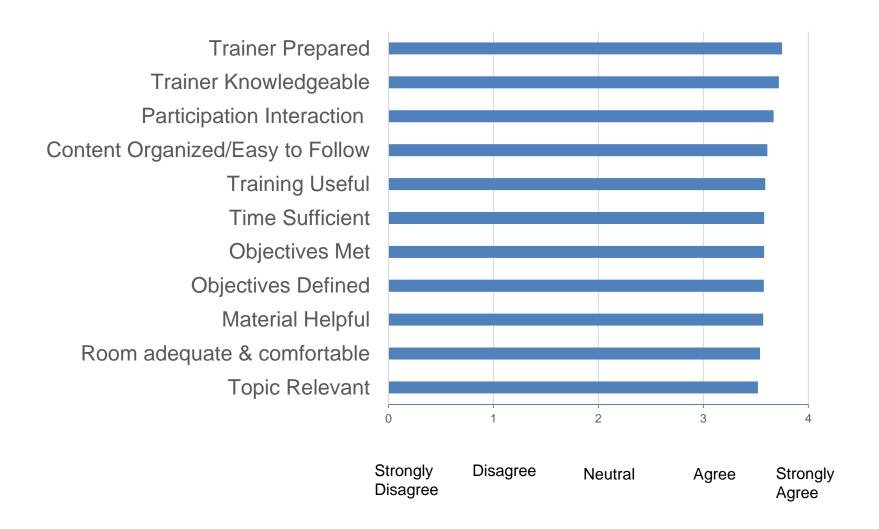
New Curriculum rolled out in July 2017



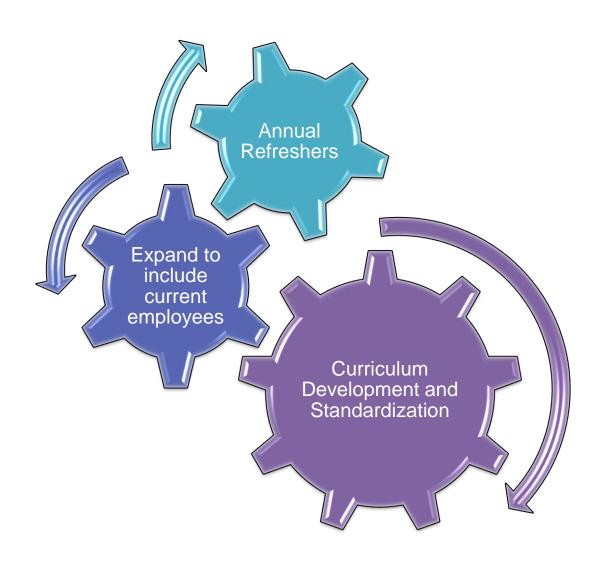
Training Numbers in First Nine Months

Group	Number of Sessions	Number of Employees Trained
Activity Therapy	2	34
Rehab/Social Services	4	29
EVS	4	19
Nutrition Services	6	19
Nursing	7	37
Facility Services	1	23
Pharmacy	1	11
Total	25	172

Participant Evaluations



Further Improvements to Training for FY18-19



Enhanced Ergonomics Program

Increased Staffing in WSEM

New Intranet and SharePoint

Online Sign-Ups for Evaluations by WSEM Staff

> Baseline Self-Assessments

Chair Adjustments for all new Employees with Workstations

Questions/Comments

